

▲=Increasing Trend, 2000-2010; ▼=Decreasing Trend, 2000-2010

Economic

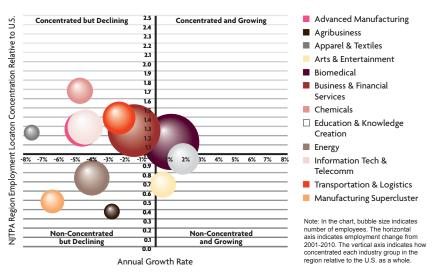
Total Jobs: 77,007 (2% of the region)

Wage and salary workers 51,260 Self-employed workers 25,747

Top Monmouth Employers

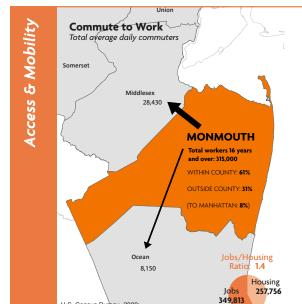
RANK	TOP EMPLOYERS IN 2009	NUMBER EMPLOYEES	TREND
1	Health care and social assistance	42,372	•
2	Retail trade	41,825	•
3	Professional, scientific, and technical services	33,466	•
4	Finance and insurance	25,428	A
5	Accommodation and food services	23,422	•
6	Real estate and rental and leasing	22,726	•
7	Other services, except public administration	18,980	•
8	Construction	18,493	•
9	Administrative and waste management services	15,010	•
10	Wholesale trade	11,023	•
	▲=Increasing Trend, 2008-2009; ▼=Decreasing Trend, 2008-2009		

NJTPA Region Key Industry Groups Analysis 2001-2010

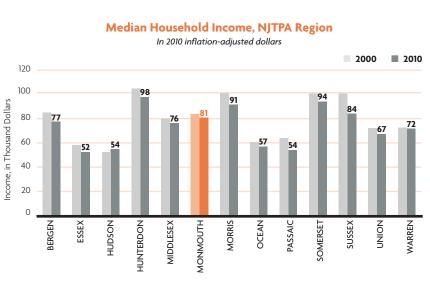


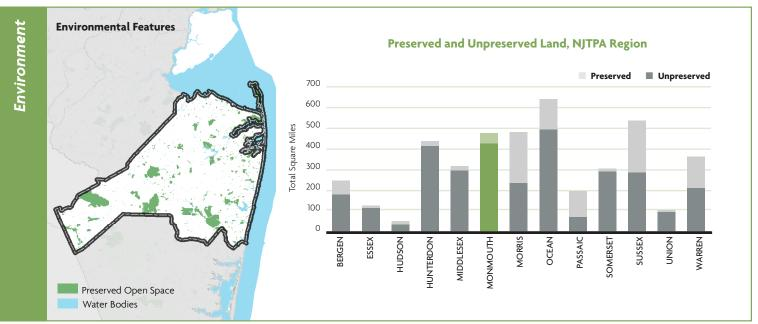
U.S. Bureau of Economic Analysis, 2009

U.S. Bureau of Labor Statistics, Quarterly Census of Employment & Wages (QCEW) and Purdue Center for Regional Development (cluster definitions), 2010



U.S. Census Bureau, 2009; U.S. Bureau of Economic Analysis, 2009





NJDEP, Highlands, Meadowlands, & Pinelands, 2007; US Census, 2010

NJDEP, Highlands, Meadowlands, & Pinelands, 2007; US Census, 2010

Commodities **Industrial Buildings, 2010** Manufacturing Facilities Over 1,000,000 SF < 1,000,000 SF Warehousing/Distribution Facilities Over 1,000,000 SF

< 1,000,000 SF

Top 5 Facilities By Inbound/Outbound, Tonnage, 2007

COMPANY NAME	CITY	INBOUND TONS
Bel-Ray Co Inc	Farmingdale	121,140
Hair Systems Inc	Englishtown	111,534
Cosmetic Essence Inc	Holmdel	75,936
Globe Petroleum Inc	Red Bank	67,041
Coca-Cola Bottling Co	Neptune	65,184

COMPANY NAME	CITY	OUTBOUND TONS
Earl Asphalt Co	Farmingdale	1,303,155
Globe Petroleum Inc	Red Bank	596,041
Stavola Contracting Co Inc	Red Bank	228,052
Hair Systems Inc	Englishtown	227,591
Gourmet Kitchens Inc	Neptune	129,259

