FY 2024—2027 TIP Fiscal Year 2024 Annual Listing of Obligated Projects

Defining the Vision. Shaping the Future.



NORTH JERSEY TRANSPORTATION PLANNING AUTHORITY, INC.

The Metropolitan Planning Organization for Northern New Jersey

January 2025

NJTPA FY 2024 – 2027 TIP

Fiscal Year 2024 Annual Listing of Obligated Projects

The North Jersey Transportation Planning Authority (NJTPA) is the federally authorized Metropolitan Planning Organization (MPO) for the 13-county northern New Jersey region, home to 7 million people. Each year, the NJTPA oversees more than \$3 billion in transportation improvement projects and provides a forum for interagency cooperation and public input. It also sponsors and conducts studies, assists county and city planning agencies, and monitors compliance with national air quality goals. The NJTPA's FY 2024 -2027 Transportation Improvement Program (TIP), the four-year fiscally constrained listing of projects and programs, was approved and adopted by the NJTPA Board on September 12, 2023.

Section 134 of Title 23, United State Code, requires that an annual listing of TIP projects for which federal funds have been obligated in the preceding year shall be published or otherwise made available by the cooperative effort of the state, transit operator, and metropolitan planning organization for public review. The listing shall be consistent with the categories identified in the TIP.

Pursuant to 23 CFR 450.334, the annual listing of obligated projects shall include all federally funded projects authorized or revised to increase obligations in the preceding program year, and shall, at a minimum, include sufficient information from the TIP to identify the project or its phase of work and identify, for each project, the agency responsible for carrying out the project or phase, the amount of Federal funds programmed in the TIP, the federal funding that was obligated during the preceding year, and the federal funding remaining and available for subsequent years.

Accordingly, the purpose of this report is to show which projects programmed in the FY 2024 - 2027 TIP for FY 2024 have received federal and state commitments for funding. ¹ While the federal requirements have been addressed as part of NJDOT's Obligation Reports, located at the following Link, NJTPA analyzes the data further and shows how the obligations tie into NJTPA's Regional Capital Investment Strategy (RCIS) which guides the region's vision for the transportation system.

¹ This report has been prepared by the NJTPA with financing by the Federal Transit Administration and the Federal Highway Administration of the U.S. Department of Transportation. This document is disseminated under the sponsorship of the U.S. Department of Transportation in the interest of information exchange. The NJTPA is solely responsible for its contents.

A federal obligation is a legal commitment, the result of a formal agreement or an authorization to proceed between the implementing agency - NJTPA Subregions, New Jersey Department of Transportation (NJDOT), NJ TRANSIT, or Port Authority of New York and New Jersey (PANYNJ) - and the United States Department of Transportation (USDOT). This agreement contractually commits the USDOT and the State of New Jersey to fund a specific phase of a project and to reimburse the state or other local entities for the federal share of a project's eligible cost. The FY 2024 – 2027 TIP includes project funding for four federal fiscal years (FYs 2024, 2025, 2026, and 2027). This report focuses on the FY 2024 element of the FY 2024 - 2027 TIP (October 1, 2023 to September 30, 2024).

Federal obligation is also a step in the funding process under contract authority programs (authorizing legislation, distribution of funds, and obligations) where Congress commonly imposes budgetary control by imposing annual limitations on Federal-Aid Highway Program (FAHP) obligations. Because of their contract authority, the flow of these program funds is not directly affected by the annual appropriations process. A few programs within the FAHP are exempt from the obligation limitation, allowing FHWA to obligate funding under these programs without regard to the limitation on obligation.

State funds (Transportation Trust Funds) are obligated through a similar process within the government of New Jersey but unlike federal funds, state funds retain their obligation authority in future state fiscal years if not obligated. For the purposes of this report, non-federal funds include both state funds and other third-party funding sources, including potential local match funds or other partnership resources, such as funding from the PANYNJ and the New Jersey Turnpike Authority. Non-federal as well as federal funds are shown in this report to give a complete picture of funding as shown in the TIP. Non-federal and federal funds are mixed in some projects.

This report examines obligations for FY 2024, in total and on a project-by-project basis, to show:

- 1. The amount of transportation funds (federal, non-federal) that were obligated, compared to what was programmed in the NJTPA Board approved FY 2024 2027 TIP for FY 2024;
- 2. How categories of projects compared with one another in terms of obligated funding;
- 3. Programmed and obligated funding in comparison with expenditure goals of the NJTPA Board of Trustees; and

4. Which individual TIP projects were obligated, and which were not, during FY 2024, with programmed, revised, and obligated funding listed for each project.

Background

The NJTPA prepares the federally mandated TIP, which lists transportation projects that have progressed sufficiently in planning and concept development to receive funding for preliminary engineering, design, right-of-way acquisition and construction. The TIP lists the amount of funding, the schedule, and the type of work to be carried out for each project. The NJTPA's project development process is more fully described in the <u>TIP</u> Introduction.

The TIP is prepared on a two-year cycle and shows a funding schedule for projects that commence at the beginning of the federal fiscal year on October 1.² Therefore, when the TIP is prepared, it represents the best estimate of project funding for a period that is in advance of authorization. The obligation report is prepared after the end of the federal fiscal year and lists the actual level of project authorizations during the fiscal year.

Circumstances are subject to change between TIP preparation and the end of the federal fiscal year, which can impact the progress of individual projects. Such changes are incorporated into the TIP through a modification and amendment process in which the implementing agencies and NJTPA Board of Trustees collaborate.

On November 15, 2021, President Biden signed the Infrastructure Investment and Jobs Act (IIJA) (Public Law 117-58, also known as the "Bipartisan Infrastructure Law") into law. The Bipartisan Infrastructure Law is the largest long-term investment in infrastructure and economy in our Nation's history. The IIJA provides \$550 billion over Fiscal Years 2022 through 2026 in new federal investment in infrastructure, including roads, bridges, and mass transit, water infrastructure, resilience, and broadband.

As of September 2024, the New Jersey's fuel tax on gasoline was 44.9 cents per gallon. All revenue derived from motor fuels taxes is now constitutionally dedicated for transportation purposes in accordance with the voter-approved amendment of Article VIII, Section II, paragraph 4 of the New Jersey Constitution. The constitution continues to provide an annual dedication of no less than \$200 million from the Sales and Use Tax.

In addition, federal funds that can be accessed for transportation projects are limited by Congress, depending on current budgetary circumstances. On an annual basis,

² FY 2024 began on October 1, 2023 and ended on September 30, 2024. The FY 2024 TIP was prepared during the Spring of 2023 and adopted by the NJTPA Board of Trustees on September 12, 2023.

Congress and the Administration create obligation limitations which specify the portion of legislated funds that can be utilized. The limitations are created just prior to the beginning of the federal fiscal year, several months after the TIP is drafted. The TIP is programmed based on apportioned funding. Obligation limitations and rescissions may change the amount that is available during the TIP's fiscal year.

The FHWA's August Redistribution is a critical component of the federal highway funding process. It reallocates unobligated contract authority from allocated programs—distinct from formula-based state funding—to state DOTs near the end of the fiscal year. This mechanism ensures that available federal funds are fully utilized, enabling states to advance transportation projects that may not have received sufficient funding during the initial allocation. The State of New Jersey received \$400 million in funding obligation from the Federal-Aid Highway Program Obligation Limitation - Redistribution of FY 2024 Obligation Limitation (August Redistribution), pursuant to Section 120(c) of the Department of Transportation Appropriations Act, 2024.

Finally, the amount of transportation funding may vary during a fiscal year based on federal fuel tax receipts. Surpluses or deficits in fuel tax receipts are distributed among the states periodically during the year. This can therefore affect funding availability for obligation of projects in the TIP.

Obligated Versus Programmed Funding in FY 2024

The FY 2024 – 2027 TIP called for the expenditure of \$3.922 billion in FY 2024, of which \$3.072 billion was obligated during FY 2024. Thus, total obligations represented **78.4 percent of programmed FY 2024 funding** (includes state and federal funds).

Table 1 shows how obligated versus programmed funding was distributed by project types in FY 2024. In November 2017, the Board of Trustees adopted an updated Regional Capital Investment Strategy (RCIS) that included spending goals applicable to categories of projects and programs in the NJTPA region. The RCIS is included in Plan 2050 - The NJTPA's Long Range Transportation Plan for Northern New Jersey, which was approved by the NJTPA Board of Trustees in September 2021. In Table 1, projects are grouped into the Board's RCIS spending goal categories (hereinafter referred to as "RCIS Categories").³

³ RCIS goals do not include the category "Other/Unallocated" shown in Table 1.

Table 1 FY 2024 Element of FY 2024 TIP

Obligated Total Funding as a Percent of Original TIP Amount Detailed RCIS Board Categories

RCIS Board Category	Original TIP Amount (Million \$)	Obligated Amount (Million \$)	Obligated Percent of Original TIP
Bridges	\$730.71	\$559.49	76.6%
Road Preservation	\$404.26	\$352.45	87.2%
Minor Road Improvements	\$67.17	\$85.31	127.0%
Major Road Capacity	\$14.07	\$0.00	0.0%
Transit Preservation	\$1,284.01	\$987.77	76.9%
Transit Enhancement	\$173.85	\$87.19	50.2%
Transit Expansion	\$25.70	\$19.70	76.7%
Dedicated Freight	\$75.10	\$54.17	72.1%
ITS/Incident Mgmt.	\$94.80	\$135.12	142.5%
Travel Demand Mgmt.	\$52.57	\$35.98	68.5%
Safety	\$164.91	\$211.00	127.9%
Bicycle/Pedestrian	\$73.72	\$23.66	32.1%
Other	\$760.80	\$521.13	68.5%
TOTAL	\$3,921.66	\$3,072.96	78.4%

Sources: NJDOT and NJ TRANSIT.

The obligated percentage can exceed the original TIP amount for numerous reasons, including TIP revisions for an increase of funding from other projects that no longer need to utilize funding in that fiscal year or from August Redistribution due to obligation limitation being increased.

One of the most significant increases in the total amount of funding obligated is for ITS/Incident Management (142.5 percent increase) is reflective of the statewide Intelligent Traffic Signal Systems and Mobility/Systems Engineering Programs, which have had \$26.11 million and \$22.65 million obligated respectively (increases of 646% and 277% each). The increase in funding obligations for Safety (127.9%) can be attributed to the statewide Safety Programs project, where \$24.77 million was obligated in FY2024 compared to the original programming of \$5.58 million (an increase of 343%), as well as the statewide Vegetation Safety Management Program Project, where \$6.95 million was obligated in FY2024, compared to \$3 million in original programmed funds (131.5% increase).

Meanwhile, increases under Minor Road Improvements (127%) are due to multiple projects receiving increases including Route 24, EB Ramp to CR 510 (Columbia

Turnpike) program where \$1.3 million was obligated in FY2024 compared to the original programmed amount of \$1 million (29.8% increase).

Table 2 shows that there are differences between the obligation amounts for federal and non-federal funds. Total **federal obligations were 71.1 percent** of programmed expenditures; for Non-Federal funds **86.6 percent of state and other funds were obligated**. In total, **78.4 percent of all funds were obligated**.

Taking a closer look, we see that programmed federal NJDOT funding in FY 2024 was \$1,274.76 million, of which \$1,061.40 million (83.3 percent) was obligated. A lower percentage of non-federal NJDOT state funding and other funding were obligated: 76.4 percent. Unused state funding authority is carried forward to the next fiscal year. NJ TRANSIT funding was obligated at a level of 103.3 percent of its programmed state funding and 51.9 percent of its federal funding.

Table 2
NJTPA FY 2024 Element of FY 2024 TIP OBLIGATION STATUS
(in \$ millions)

		ınds

	TIP		
	Programmed	Obligated	% Obligated
NJDOT	\$1,274.76	\$1,061.40	83.3%
NJ TRANSIT	\$807.67	\$418.93	51.9%
TOTAL	\$2,082.42	\$1,480.32	71.1%

Non-Federal Funds (State and Other Funds)

	TIP		
	Programmed	Obligated	% Obligated
NJDOT	\$1,144.82	\$875.03	76.4%
NJ TRANSIT	\$694.41	\$717.60	103.3%
TOTAL	\$1,839.24	\$1,592.64	86.6%

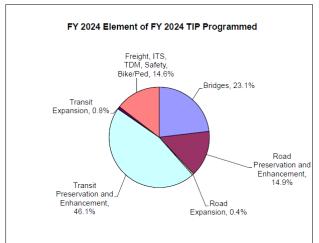
Distribution of Programmed versus Obligated Funding, Compared with RCIS Goals

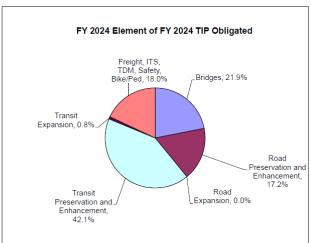
Figure 1 portrays a relationship between obligated and programmed funding in FY 2024, distributed by NJTPA's RCIS goals.

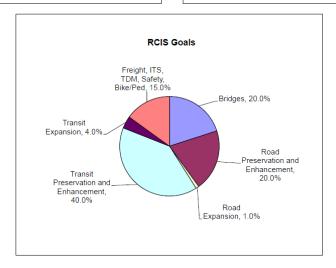
For Roadway Preservation and Enhancement, the obligated funding amount was higher than the original programmed amount in the TIP (17.2% vs. 14.9% as seen in Figure 1). However, for Transit Preservation and Enhancement, the obligated funding amount was lower than the programmed funding amount (42.1% vs. 46.1%).

As obligated amounts exceed RCIS goals for transit preservation and enhancement, the chart clearly shows the emphasis on this category in FY 2024. The Hudson Tunnel Project obligation (3.4 billion) is also not shown in this category to refrain from skewing the numbers. Transit Expansion obligations were less than RCIS Goals levels (0.8% vs. 4%) but it should be noted that the Gateway program projects may eventually have a large impact on this category if the Penn Station Capacity Expansion project is completed in a number of years. The Transit Enhancement Obligations for Bridges were slightly higher than RCIS Goals levels (21.9% vs. 20%). Overall, when Bridges are combined with Roadway Preservation, obligations were just slightly lower than RCIS goals (39.1% vs. 40%).

Figure 1
Distribution Percent of TIP Amount by RCIS Category







Annual Listing of Obligated Projects

Table 3 is a detailed listing of projects that were programmed in FY 2024, identifying which projects have received federal and non-federal commitments for funding in FY 2024. The table includes:

- 1. **Work Phase** of the project, e.g., the type of work that was programmed for FY 2024.
- 2. **Funding Source**, describing the funding source utilized
- 3. **Original FY 24 TIP Funds,** or the funds programmed at the time the FY 2024 TIP was initially approved by the NJTPA Board.
- 4. **Revised FY 24 TIP Funds**, representing the amount of funding programmed after transactions for TIP modifications and amendments were completed during FY 2024.
- 5. **FY 24 Obligation**, representing federal funding commitments made during FY 2024.

Table 3 is organized similarly to the project listing in the FY 2024 – 2027 TIP for FY 2024: NJDOT projects by county, NJDOT regionwide and statewide programs, and NJ TRANSIT, PANYNJ, and GDC projects and programs. Please refer to Table 3 for more.

		NJDOT F	Projects	
	BERGI	N COUNTY	PROJECTS	
Work Phase	Funding Source	Original FY24 TIP Funds	Revised FY24 TIP Funds	FY24 Obligation
N1801	East Anderson Stree	t Bridge (02C002	BA) over the Hackens	sack River
DES	HWIZ919-NY/NWK	• .	, \$1.348	\$1.348
DES	STBGP-NY/NWK	\$3.000	\$3.353	\$3.353
N1601	Kingsland Avenue, B	ridge over Passa	ic Rive r	
DES	STBGP-NY/NWK	\$2.500	\$4.900	
98546	Market Street/Essex	Street/Rochelle A	venue	
DES	DEMO	\$2.200	\$2.200	
N2003	Oradell Avenue, Brid	ge over Hackens	ack River	
PE	STBGP-NY/NWK	\$1.500	\$1.500	\$1.122
93134	Route 4, Teaneck R	oad Bridge		
DES	BFP	\$3.100		
14424	Route 9W, Bridge of	ver Route 95, 1&	9, 46, and 4	
PE	BFP	\$2.700		
103A1	Route 17, Essex Stre	et to South of Ro	oute 4	
PE	NHPP	\$11.000		
11415	Route 80, Riverview	Drive (CR 640) to	Polify Road (CR 55)	
DES	NHFP-HWY	\$35.305	\$35.305	\$31.794
DES	NHPP	\$2.995		
DES	STBGP-NY/NWK		\$41.195	\$41.045
15430	Route 3 EB, Bridge o	ver Hackensack I	River & Meadowland	s Parkway
PE	BFP	\$4.500	\$8.000	
	Berger	n Total \$68.800	\$97.801	\$78.662

	ESSE	COUNTY P	ROJECTS	
Work Phase	Funding Source	Original FY24 TIP Funds	Revised FY24 TIP Funds	FY24 Obligation
N1602	CR 508 (Bridge Street), Bridge over Pa	ssaic River	
DES	STBGP-NY/NWK	\$7.000	\$7.000	
N1605	CR 508 (Central Aven	ue), Bridge over	City Subway	
DES	STBGP-NY/NWK	\$3.000		
NS0504	Delancy Street, Avenu	ie I to Avenue P		
CON	STATE-NJTPA	\$15.000		
N1601	Kingsland Avenue, Bı	idge over Passa	ic River	
DES	STBGP-NY/NWK	\$2.500	\$4.900	
11407	Lincoln Tunnel Acces	s Project (LTAP)		
ERC	STATE	\$95.000	\$95.000	\$88.369
98540	Route 21, Newark Riv	erfront Pedestri	an and Bicycle Acces	ss
CON	DEMO	\$4.150	\$4.150	
9233B6	Route 23, Route 80 a	nd Route 46 Inte	rchange	
ROW	NHPP		\$0.348	\$0.170
ROW	STBGP-FLEX	\$0.348		
	Essex	Total \$126.998	\$111.398	\$88.539

	HUDSON	N COUNTY I	PROJECTS	
Work	Funding C	Original FY24	Revised FY24 TIP	FY24
Phase	Source	TIP Funds	Funds	Obligation
N1602	CR 508 (Bridge Street),	, Bridge over Pa	ssaic River	
DES	STBGP-NY/NWK	\$7.000	\$7.000	
N2101	Ferry Slip Reconstruct	ion at the CRRN	IJ Terminal State H	istoric Site - Phase
ERC	1 OTHER		\$1.532	
ERC	SECT 5307		\$1.532 \$5.900	
N2404	Hoboken Electric Vehic	ole Feet Chernin	*	
N24U4	HODOKEII Electric Veriit	cie rasi Chargii	ig Station Project	
CON	DEMO	\$0.250	\$0.250	
11407	Lincoln Tunnel Access	Proiect (LTAP)	·	
ERC	STATE	\$95.000	\$95.000	\$88.369
N1802	Meadowlands Parkway	Bridge	<u> </u>	<u> </u>
PE	STBGP-NY/NWK	\$1.900	\$1.900	\$1.402
16307	Paterson Plank Road (CR 681), Bridge	over Route 3 at MP	10.04
DES	BFP	\$4.700	\$4.321	\$4.899
DES	DEMO		\$0.379	\$0.379
17356	Pedestrian Bridge over	Route 440		
PE	DEMO	\$0.750	\$0.750	
97005B	Portway, Fish House R	oad/Pennsylvar	nia Avenue, CR 659	
CON	NHPP			\$5.581
CON	STBGP-FLEX		\$6.700	\$5.581
12386	Route 3 & Route 495 I	nterchange		
PE	NHPP	\$6.500		
PE	STBGP-NY/NWK			\$8.315
15430	Route 3 EB, Bridge ov	er Hackensack	River & Meadowlan	ds Parkway
PE	BFP	\$4.500	\$8.000	
N2415	Sinatra Drive Redesign	Project		
CON	DEMO	\$1.800	\$1.800	\$1.800
CON	STBGP-NY/NWK		\$0.054	\$0.054
	Hudson 1	Total \$122.400	\$133.586	\$116.380

	HUNTERD	ON COUNT	Y PROJECTS	
Work	Funding (Source	Original FY24 TIP Funds	Revised FY24 TIP Funds	FY24
Phase	Source	TIP Fullus	rulius	Obligation
15419	ADA Central, Contract	3		
CON	NHPP	\$6.200	\$6.200	\$9.141
NS9806	Church Street Bridge,	CR 579	·	·
CON	STATE-NJTPA	\$9.000		
15322	Delaware & Raritan Ca	•	#0.000	
ERC	BFP-OS-BRDG	\$2.000	\$2.000	
ERC	DEMO		\$0.019	\$0.019
ERC	NHPP		\$2.500	\$2.514
ERC	STBGP-FLEX	\$5.000	\$5.000	\$6.741
11413C	Route 29, Alexauken (Creek Road to V	/ashington Street	
DES	NHPP	\$1.550	_	
16351	Route 29, Bridge over	Copper Creek		
PE	BFP	\$0.800		
08327B	Route 31 SB, CR 523 (oulevard) to Wescott	Drive (CR 600)
CON	NHPP	\$5.015	\$5.015	,
CON	STBGP-FLEX			\$4.618
NS0309	Route 78, Pittstown R	load (Exit 15), In	terchange Improvem	ents (CR 513)
CON	STATE-NJTPA	\$5.000		
16338	Route 173, Bridge ove	r Mulhockawav	Creek	
PE	BFP	\$1.200	\$1.200	\$1.609
16362	Route 173, CR 513 (Pit	tstown Rd) to B	eaver Avenue (CR 62	6)
PE	STBGP-FLEX		\$0.870	\$1.368
	Hunterdon	Total \$35.765	\$22.804	\$26.010

	MIDDLES	SEX COUNTY	PROJECTS	
Work Phase	Funding Source	Original FY24 TIP Funds	Revised FY24 TIP Funds	FY24 Obligation
15418	ADA Central, Contrac	t 2		
CON	NHPP	\$29.000		
15419	ADA Central, Contrac	t 3		
CON	NHPP	\$6.200	\$6.200	\$9.141
06316	Carteret Ferry Service	Terminal		
EC	DEMO	\$6.000	\$6.000	
EC	RAISE		\$5.613	
N2006	CR 516 (Old Bridge-M	atawan Road, Br	idge over Lake Leffe	rts
PE	STBGP-NY/NWK	\$1.000	\$1.000	
15322	Delaware & Raritan C	anal Bridges		
ERC	BFP-OS-BRDG	\$2.000	\$2.000	
ERC	DEMO		\$0.019	\$0.019
ERC	NHPP		\$2.500	\$2.514
ERC	STBGP-FLEX	\$5.000	\$5.000	\$6.741
99316	Oak Tree Road Bridge	e, CR 604		
ROW	BFP	\$2.200		\$1.395
ROW	HIP-BRR		\$2.200	\$0.801
17419	Route 1, Alexander F	Road to Mapletor	Road	
DES	NHPP	\$2.581		
15303	Route 1, NB Bridge	over Raritan Rive	r	
ROW	BFP	\$1.000	\$1.500	
20333	Route 9, Throckmort Lane	on Lane/Ticetow	n Road to Poor Farm	n Road/Hartle
CON	NHPP		\$6.000	\$5.576
079A	Route 9/35, Main Str	eet Interchange		
DES	NHPP	\$10.600		
16352	Route 18 NB, Bridge	over Conrail		
ROW	BFP		\$0.500	\$0.440
11307	Route 34, CR 537 to \	Washington Ave.	, Pavement	
DES	NHPP	\$10.650		
00321	Schalk's Crossing Ro	ad Bridge, CR 68	3	
ROW	STBGP-FLEX	_ '	\$1.300	\$1.315
	Middlesex	Total \$76.231	\$39.832	\$27.942

	111011110	JTH COUN	TY PROJECTS	
Work Phase	Funding Source	Original FY24 TIP Funds	Revised FY24 TIP Funds	FY24 Obligation
15417	ADA Central, Contrac	t 1		
CON	NHPP	\$23.20	00	
15418	ADA Central, Contrac	t 2		
CON	NHPP	\$29.00	00	
N1803	Corlies Avenue Bridge	e (O-12) over [Deal Lake	
PE	STBGP-NY/NWK	\$2.00	00 \$2.000	\$2.405
NS0403	County Route 537 Co	rridor, Section	n A, NJ Rt. 33 Busines	s and Gravel Hill
CON	STATE-NJTPA	\$20.70	00	
N2006 PE	CR 516 (Old Bridge-M	atawan Road, \$1.00	Bridge over Lake Leff	erts
ГЕ	STDGF-NT/NWK	φ1.00	φ1.000	
NS9603	Monmouth County Br Navesink River, CR 8		A Bingham Avenue Br	idge) over
PE	STBGP-NY/NWK	\$10.00	00 \$7.500	\$5.266
18369	Route 9. Salem Hill I	Road to Texas	Road (CR 690) Interse	ections
PE	CMAQ	\$3.50		\$4.479
11307				
11307	Route 34, CR 537 to V	Washington Av	ve., Pavement	
DES	Route 34, CR 537 to V	Vashington A v \$10.6		
		\$10.6	50	
DES	NHPP	\$10.6	50	\$0.219
DES 14429	NHPP Route 35, Bridge ove BFP	\$10.69 r North Brancl	50 h of Wreck Pond	
DES 14429 ROW	NHPP Route 35, Bridge ove BFP	\$10.69 r North Brancl	50 h of Wreck Pond \$0.220 Ave) to Route 71/8th A	
DES 14429 ROW 17402	NHPP Route 35, Bridge ove BFP Route 35, CR 18 (Beli	\$10.69 r North Branch mar Ave/16th A \$1.20	50 h of Wreck Pond \$0.220 Ave) to Route 71/8th A	
DES 14429 ROW 17402 PE	NHPP Route 35, Bridge ove BFP Route 35, CR 18 (Bellin NHPP	\$10.69 r North Branch mar Ave/16th A \$1.20	50 h of Wreck Pond \$0.220 Ave) to Route 71/8th A 00 / Obre Place	
DES 14429 ROW 17402 PE 17420	NHPP Route 35, Bridge ove BFP Route 35, CR 18 (Bell NHPP Route 35, Route 66 to	\$10.69 r North Branck mar Ave/16th / \$1.20 b White Street/ \$1.00	h of Wreck Pond \$0.220 Ave) to Route 71/8th A 00 Obre Place	
DES 14429 ROW 17402 PE 17420 PE	NHPP Route 35, Bridge ove BFP Route 35, CR 18 (Bellin NHPP) Route 35, Route 66 to STBGP-FLEX	\$10.69 r North Branck mar Ave/16th / \$1.20 b White Street/ \$1.00	50 h of Wreck Pond \$0.220 Ave) to Route 71/8th A 00 / Obre Place 00 Creek	
DES 14429 ROW 17402 PE 17420 PE 16349 ROW	NHPP Route 35, Bridge ove BFP Route 35, CR 18 (Bellin NHPP) Route 35, Route 66 to STBGP-FLEX Route 36, Bridge ove BFP Route 66, Jumping B	\$10.63 r North Branch mar Ave/16th A \$1.20 b White Street/ \$1.00 r Troutman's (\$0.30	50 h of Wreck Pond \$0.220 Ave) to Route 71/8th A 00 / Obre Place 00 Creek 00 \$0.300 Bowne Road/Wayside	venue
DES 14429 ROW 17402 PE 17420 PE 16349 ROW	NHPP Route 35, Bridge ove BFP Route 35, CR 18 (Belin NHPP) Route 35, Route 66 to STBGP-FLEX Route 36, Bridge ove BFP Route 66, Jumping B HSIP	\$10.69 IT North Branch That Ave/16th A \$1.20 IT White Street/ \$1.00 IT Troutman's (\$0.30 Strook Road to	h of Wreck Pond \$0.220 Ave) to Route 71/8th A 00 Obre Place 00 Creek 00 \$0.300 Bowne Road/Wayside \$11.000	PRoad \$11.000
DES 14429 ROW 17402 PE 17420 PE 16349 ROW 14357 CON	NHPP Route 35, Bridge ove BFP Route 35, CR 18 (Belrander NHPP) Route 35, Route 66 to STBGP-FLEX Route 36, Bridge ove BFP Route 66, Jumping Bander HSIP STBGP-FLEX	\$10.69 r North Branch mar Ave/16th / \$1.20 White Street/ \$1.00 r Troutman's (\$0.30 Grook Road to	50 h of Wreck Pond \$0.220 Ave) to Route 71/8th A 00 / Obre Place 00 Creek 00 \$0.300 Bowne Road/Wayside \$11.000 00 \$38.150	venue
DES 14429 ROW 17402 PE 17420 PE 16349 ROW 14357 CON CON 15449	NHPP Route 35, Bridge ove BFP Route 35, CR 18 (Bellin NHPP) Route 35, Route 66 to STBGP-FLEX Route 36, Bridge ove BFP Route 66, Jumping B HSIP STBGP-FLEX Route 71, Bridge ove	\$10.66 r North Branch mar Ave/16th A \$1.20 b White Street/ \$1.00 r Troutman's (\$0.30 Brook Road to \$52.00 r NJ Transit (N	50 h of Wreck Pond \$0.220 Ave) to Route 71/8th A 00 / Obre Place 00 Creek 00 \$0.300 Bowne Road/Wayside \$11.000 00 \$38.150	PRoad \$11.000
DES 14429 ROW 17402 PE 17420 PE 16349 ROW 14357 CON CON 15449 DES	NHPP Route 35, Bridge ove BFP Route 35, CR 18 (Bell NHPP Route 35, Route 66 to STBGP-FLEX Route 36, Bridge ove BFP Route 66, Jumping B HSIP STBGP-FLEX Route 71, Bridge ove BFP	\$10.69 r North Branch mar Ave/16th / \$1.20 White Street/ \$1.00 r Troutman's (\$0.30 Grook Road to	50 h of Wreck Pond \$0.220 Ave) to Route 71/8th A 00 / Obre Place 00 Creek 00 \$0.300 Bowne Road/Wayside \$11.000 00 \$38.150 JJCL) 00 \$1.921	PRoad \$11.000
DES 14429 ROW 17402 PE 17420 PE 16349 ROW 14357 CON CON 15449 DES DES	NHPP Route 35, Bridge ove BFP Route 35, CR 18 (Belra NHPP) Route 35, Route 66 to STBGP-FLEX Route 36, Bridge ove BFP Route 66, Jumping Bander HSIP STBGP-FLEX Route 71, Bridge ove BFP DEMO	\$10.66 r North Branch mar Ave/16th / \$1.20 b White Street/ \$1.00 r Troutman's 0 \$0.30 brook Road to \$52.00 r NJ Transit (N	50 h of Wreck Pond \$0.220 Ave) to Route 71/8th A 00 / Obre Place 00 Creek 00 \$0.300 Bowne Road/Wayside \$11.000 00 \$38.150 NJCL) 00 \$1.921 \$1.079	PRoad \$11.000
DES 14429 ROW 17402 PE 17420 PE 16349 ROW 14357 CON CON 15449 DES DES 15401	NHPP Route 35, Bridge ove BFP Route 35, CR 18 (Belra NHPP) Route 35, Route 66 to STBGP-FLEX Route 36, Bridge ove BFP Route 66, Jumping B HSIP STBGP-FLEX Route 71, Bridge ove BFP DEMO Route 138, Garden Sta	\$10.66 r North Branch mar Ave/16th / \$1.20 b White Street/ \$1.00 r Troutman's (\$0.30 brook Road to \$52.00 r NJ Transit (N \$3.00 ate Parkway to	50 h of Wreck Pond \$0.220 Ave) to Route 71/8th A 00 / Obre Place 00 Creek 00 \$0.300 Bowne Road/Wayside \$11.000 00 \$38.150 NJCL) 00 \$1.921 \$1.079 D Route 35	PRoad \$11.000
DES 14429 ROW 17402 PE 17420 PE 16349 ROW 14357 CON CON 15449 DES DES	NHPP Route 35, Bridge ove BFP Route 35, CR 18 (Belra NHPP) Route 35, Route 66 to STBGP-FLEX Route 36, Bridge ove BFP Route 66, Jumping Bander HSIP STBGP-FLEX Route 71, Bridge ove BFP DEMO	\$10.66 r North Branch mar Ave/16th / \$1.20 b White Street/ \$1.00 r Troutman's 0 \$0.30 brook Road to \$52.00 r NJ Transit (N	50 h of Wreck Pond \$0.220 Ave) to Route 71/8th A 00 / Obre Place 00 Creek 00 \$0.300 Bowne Road/Wayside \$11.000 00 \$38.150 NJCL) 00 \$1.921 \$1.079 D Route 35	PRoad \$11.000
DES 14429 ROW 17402 PE 17420 PE 16349 ROW 14357 CON CON 15449 DES DES 15401	NHPP Route 35, Bridge ove BFP Route 35, CR 18 (Belra NHPP) Route 35, Route 66 to STBGP-FLEX Route 36, Bridge ove BFP Route 66, Jumping B HSIP STBGP-FLEX Route 71, Bridge ove BFP DEMO Route 138, Garden Sta	\$10.69 r North Branch mar Ave/16th / \$1.20 to White Street/ \$1.00 r Troutman's 0 \$0.30 srook Road to \$52.00 r NJ Transit (N \$3.00 ate Parkway to \$2.50	50 h of Wreck Pond \$0.220 Ave) to Route 71/8th A 00 / Obre Place 00 Creek 00 \$0.300 Bowne Road/Wayside \$11.000 00 \$38.150 NJCL) 00 \$1.921 \$1.079 D Route 35	PRoad \$11.000
DES 14429 ROW 17402 PE 17420 PE 16349 ROW 14357 CON CON 15449 DES DES 15401 DES	NHPP Route 35, Bridge ove BFP Route 35, CR 18 (Belra NHPP) Route 35, Route 66 to STBGP-FLEX Route 36, Bridge ove BFP Route 66, Jumping Bander HSIP STBGP-FLEX Route 71, Bridge ove BFP DEMO Route 138, Garden Stan NHPP	\$10.69 r North Branch mar Ave/16th / \$1.20 to White Street/ \$1.00 r Troutman's 0 \$0.30 srook Road to \$52.00 r NJ Transit (N \$3.00 ate Parkway to \$2.50	h of Wreck Pond \$0.220 Ave) to Route 71/8th A 00 Obre Place 00 Creek 00 Some Road/Wayside \$11.000 00 \$38.150 JJCL) 00 \$1.921 \$1.079 CRoute 35	PRoad \$11.000

	MORRI	S COUNTY F	PROJECTS	
Work	Funding	Original FY24	Revised FY24 TIP	FY24
Phase	Source	TIP Funds	Funds	Obligation
N1604	CR 510 (Columbia Tui		ver Black Brook	
DES	STBGP-NY/NWK	\$1.200		
N2001	East Main Street (CR	644), Bridge over	Rockaway River	
PE	STBGP-NY/NWK	\$1.000	\$1.000	\$1.187
NS9708	Landing Road Bridge	Over Morristown	n Line, CR 631	•
CON	STATE-NJTPA	\$22.000		
NS9802	Openaki Road Bridge			
DES	STBGP-NY/NWK	\$1.000		
				·
08347	Route 23, Bridge ove	r Peguannock Ri	ver / Hamburg Turno	ike
CON	BFP	\$1.348	\$1.348	
33.1	511	ψ1.010	ψ1.010	
15433	Route 24, EB Ramp to	o CR 510 (Colum	bia Turnpike)	
PE	STBGP-NY/NWK	\$1.000	\$1.000	\$1.298
16318	Route 46, Pequannoc	k Street to CR 5	13 (West Main Street)	
ROW	NHPP		(,	\$2.940
				Ψ=.0.0
ROW	STBGP-FLEX	\$3.000	\$3.000	
	01501 1 LEX	ψο.σσσ	ψο.σσσ	
15441A	Route 15 Corridor, Ro	ockfall Mitigation	Contract A	
CON	NHPP	\$12.850	\$12.850	\$13.467
CON	INTE	φ12.650	φ12.650	φ13. 4 07
18363	Route 159, Bridge ove	er Branch of Pas	saic River	
PE	BFP	\$2.000		
PE	HIP-BRR		\$2.000	\$2.222
	Morris	Total \$45.398	\$21.198	\$21.114

Work	Funding Original Crief	ginal FY24	Revised FY24 TIP	FY24
Phase	•	P Funds	Funds	Obligation
15417	ADA Central, Contract 1			
CON	NHPP	\$23.200		
N1805	Chadwick Beach Island E	Bridge (No. 1	507-007) over Barneg	at Bay
DES	STBGP-NY/NWK	\$1.000	\$1.000	
N1405	Garden State Parkway Int	erchange 83	Improvements	
DES	STBGP-NY/NWK	\$1.500	\$1.500	\$1.321
11418	Route 9, Indian Head Ro	ad to Centra	I Ave/Hurley Ave, Pav	vement
CON	NHPP	\$0.200	\$0.200	
		ψ0.200	φυ.200	
15389	Route 35, Osborne Avenu Route 34 & Route 70	,	`	lge Road to
15389 DES		,	`	lge Road to \$3.619
	Route 34 & Route 70	ue to Manaso \$4.200	uan River & Old Brid	
DES	Route 34 & Route 70 NHPP	ue to Manaso \$4.200	uan River & Old Brid	
DES 09322	Route 34 & Route 70 NHPP Route 88, Bridge over Be	\$4.200 aver Dam Cr \$12.100	uan River & Old Brid \$4.200	
DES 09322 CON	Route 34 & Route 70 NHPP Route 88, Bridge over Be BFP	\$4.200 aver Dam Cr \$12.100	uan River & Old Brid \$4.200	
DES 09322 CON 14324	Route 34 & Route 70 NHPP Route 88, Bridge over Be BFP Route 166, Bridges over B	\$4.200 aver Dam Cr \$12.100 Branch of Tot \$32.600	uan River & Old Brid \$4.200 eek ms River	
DES 09322 CON 14324 CON	Route 34 & Route 70 NHPP Route 88, Bridge over Be BFP Route 166, Bridges over B	\$4.200 aver Dam Cr \$12.100 Branch of Tot \$32.600	uan River & Old Brid \$4.200 eek ms River	

	PASSAIC COUNTY PROJECTS					
Work Phase	Funding (Source	Original FY24 TIP Funds	Revised FY24 TIP Funds	FY24 Obligation		
riiase	334.33		· unuo	Conguno		
N1806	Main Avenue Corridor	Improvements				
PE	STBGP-NY/NWK	\$2.000	\$2.000			
08347	Route 23, Bridge over	Pequannock Ri	ver / Hamburg Turn	oike		
CON	BFP	\$1.348	\$1.348			
11424A	Route 23, High Crest I	Orive to Macopii	n River			
ROW	NHPP		\$0.950	\$0.792		
9233B6	Route 23, Route 80 an	d Route 46 Inter	change			
ROW	NHPP		\$0.348	\$0.170		
ROW	STBGP-FLEX	\$0.348				
11415	Route 80, Riverview D	rive (CR 640) to	Polify Road (CR 55	5)		
DES	NHFP-HWY	\$35.305	\$35.305	\$31.794		
DES	NHPP	\$2.995				
DES	STBGP-NY/NWK		\$41.195	\$41.045		
	Passaic ¹	Total \$41.996	\$81.146	\$73.801		

	SOMERSE	ET COUNTY	PROJECTS	
Work Phase	Funding O Source	riginal FY24 TIP Funds	Revised FY24 TIP Funds	FY24 Obligation
15418	ADA Central, Contract 2	ADA Central, Contract 2		
CON	NHPP	\$29.000		
15419	ADA Central, Contract 3	3		
CON	NHPP	\$6.200	\$6.200	\$9.141
N2308	Boylan Terrace Neighbo	orhood Pedestr	ian Connection	
DES	DEMO	\$0.072	\$0.072	
ROW	DEMO	\$0.040	\$0.040	
99405	Camp Meeting Avenue	Bridge over Tre	enton Line, CR 602	
DES	BFP-OS-BRDG	\$2.000		
15322	Delaware & Raritan Car	nal Bridges		
ERC	BFP-OS-BRDG	\$2.000	\$2.000	
ERC	DEMO		\$0.019	\$0.019
ERC	NHPP		\$2.500	\$2.514
ERC	STBGP-FLEX	\$5.000	\$5.000	\$6.741
N2008	Great Road (CR 601), B	•	• •	
PE	STBGP-NY/NWK	\$1.000	\$1.000	\$1.115
14416	Hamilton Road, Bridge		र	
DES	BFP	\$4.100		
N1807	Picket Place, CR 567 Br	ridge (C0609) o		
PE	STBGP-NY/NWK		\$1.000	\$0.866
14415	Route 202, Bridge over	North Branch	of Raritan River	
ROW	BFP		\$0.600	
12332	Route 202, Old York Ro	ad (CR 637) Int	ersection Improveme	nts
PE	STBGP-FLEX	\$1.500		
	STBGP-NY/NWK		\$3.000	\$2.988
PE	OTBOI -IVI/IVIIV	Route 206, Doctors Way to Valley Road		
		y to Valley Road	t	
PE		y to Valley Road \$0.493	\$0.493	

	SUSS	EX COUNTY	PROJECTS	
Work Phase	Funding Source	Original FY24 TIP Funds	Revised FY24 TIP Funds	FY24 Obligation
09319	Route 15, Bridge o	ver Paulins Kill		
CON	BFP	\$8.450		\$0.001
CON	HIP-BRR		\$8.450	\$6.230
15441A	Route 15 Corridor,	Rockfall Mitigation	, Contract A	
CON	NHPP	\$12.850	\$12.850	\$13.467
	Suss	ex Total \$21.300	\$21.300	\$19.698

UNION COUNTY PROJECTS					
Work	Funding	Original FY24	Revised FY24 TIP	FY24	
Phase	Source	TIP Funds	Funds	Obligation	
NDFT2401	Elizabeth Intermoda	l Transportation I	nfrastructure Plannin	g Project	
PLS	RAISE		\$5.000		
17339	Kapkowski Road - N	orth Avenue East	Improvement Projec	t	
DES	DEMO	\$1.760	\$1.760		
95023	Route 1&9, Intercha	ange at Route I-2	78		
DES	NHPP	\$3.300			
DES	OTHER	\$4.000			
16303	Route 27 NB (Cherry	y Street), Bridge o	ver Conrail		
DES	BFP	\$2.600	\$2.600	\$0.746	
	Unio	n Total \$11.660	\$9.360	\$0.746	

Work Phase	Funding C Source	original FY24 TIP Funds	Revised FY24 TIP Funds	FY24 Obligation
15419	ADA Central, Contract	3		
CON	NHPP	\$6.200	\$6.200	\$9.141
19302	Route 22, Broad Street	Ramp to Route	2 78	
CON	NHPP	\$13.000	\$12.432	\$13.077
CON	STBGP-ALLEN		\$0.568	\$0.568
09325	Route 31, Bridge over	Furnace Brook		
CON	BFP	\$13.000		
16347	Route 46, Bridge over	Paulins Kill		
ROW	BFP	\$0.100	\$0.100	\$0.092
97062B	Route 57, CR 519 Inter	section Improve	ement	
DES	STBGP-FLEX	\$3.500		
11322	Route 94, Bridge over	Jacksonburg C	reek	
DES	BFP	\$2.650	\$2.650	
DES	HIP-BRR			\$3.600
	Warren 1	Total \$38.450	\$21.950	\$26.478

Regionwide Programs

Work	Funding	Original	Revised FY24	FY24
Phase	Source	FY24 TIP Funds	TIP Funds	Obligation
X065	Local CMAQ Initiatives			
EC	CMAQ	\$6.532	\$6.532	\$2.733
06326	Local Concept Developm	ent Support		
PLS	STBGP-NY/NWK	\$2.925	\$2.925	\$0.414
X41B1	Local County Aid, NJTPA			
ERC	STATE	\$106.028	\$106.028	\$106.045
X98B1	Local Municipal Aid, NJT	PA		
ERC	STATE	\$108.896	\$108.896	\$108.895
04314	Local Safety/ High Risk R	Rural Roads Program		
ERC	HSIP	\$28.000	\$43.347	\$38.561
ERC	HSIP-VRUS	•	\$5.235	\$5.224
ERC	STBGP-FLEX		\$4.678	
ERC	STBGP-NY/NWK		\$0.322	\$1.811
X30A	Metropolitan Planning			
PLS	PL	\$12.922	\$12.922	\$15.441
PLS	PL-FTA	\$5.547	\$5.547	\$4.739
PLS	STBGP-NY/NWK	\$8.000	\$8.000	\$3.042
N2309	NJTPA Carbon Reduction	n Program		
ERC	CR-ALLEN	\$0.074	\$0.074	
ERC	CR-NY/NWK	\$14.064	\$14.064	
ERC	CR-PGH/NWB	\$0.026	\$0.026	
N063	NJTPA, Future Projects			
ERC	HWIZ919-ALLEN	\$0.033	\$0.033	
ERC	HWIZ919-NY/NWK	\$6.227	\$1.627	
ERC	HWIZ919-PGH/NWB	\$0.011	\$0.011	
ERC	STATE-NJTPA	\$75.632	\$65.932	
ERC	STBGP-ALLEN	\$0.563	\$0.563	
ERC	STBGP-NY/NWK	\$48.891	\$56.191	
ERC	STBGP-PGH/NWB	\$0.195	\$0.195	
X51B	Pavement Preservation, I	NJTPA		
ERC	HWIZ919-NY/NWK		\$6.180	\$4.832
ERC	NHPP	\$63.000	\$56.820	\$82.406
ERC	STBGP-FLEX	\$12.000	\$82.123	\$32.038
ERC	STBGP-L5K		\$5.315	\$5.315
ERC	STBGP-NY/NWK		\$8.563	\$8.563
X35A1	Rail-Highway Grade Cros	sing Program, Federa		
EC	HSIP		\$8.916	\$3.421
EC	RHC	\$2.747	\$2.747	\$2.356
EC	STBGP-L5K		\$1.070	\$1.070

Work Phase	Funding Source	Original FY24 TIP Funds	Revised FY24 TIP Funds	FY24 Obligation
X107	Transportation Alternatives	Program		
ERC	TA-ALLEN	\$0.071	\$0.071	
ERC	TA-NY/NWK	\$13.458	\$13.458	\$13.737
ERC	TA-PGH/NWB	\$0.025	\$0.025	
11383	Transportation Managemer	nt Associations		
EC	PL		\$0.280	
EC	STBGP-NY/NWK	\$5.500	\$5.220	\$5.415
	Regionwide Programs To	tal \$521.367	\$633.936	\$446.058

Statewide Programs					
Work Phase	Funding Source	Original FY24 TIP Funds	Revised FY24 TIP Funds	FY24 Obligation	
X12	Acquisition of Right of	f Way			
ROW	STATE	\$0.600	\$0.600	\$0.000	
11344	ADA Curb Ramp Imple	mentation			
ERC	STATE	\$0.030	\$0.030		
ERC	STBGP-FLEX	\$1.000	\$1.000		
19315	Aeronautics and UAS	Program			
ERC	STATE	\$0.500	\$0.500	\$0.085	
08415	Airport Improvement F	Program			
ERC	STATE	\$4.000	\$4.000	\$0.253	
01335	Betterments, Dams				
EC	STATE	\$0.300	\$0.300		
X72B	Betterments, Roadway	•	<u> </u>		
EC	STATE	\$18.000	\$18.000	\$6.569	
X72C	Betterments, Safety	Ψ10.000	ψ.0.500	Ψ0.000	
EC	STATE	\$16.000	\$16.000	\$14.562	
X185		acilities/Accommodation		ψ17.502	
ERC	CMAQ	\$2.750	\$2.750	\$2.493	
ERC	STATE	\$2.750 \$1.000	\$2.750 \$1.000	\$2.493 \$1.000	
ERC	TA-FLEX	\$1.500	\$1.500	Ψ1.000	
X07F			· · · · · · · · · · · · · · · · · · ·		
EC	STATE	nspection, Miscellaneous \$0.150	\$ 0.150		
03304	Bridge Deck/Superstru	icture Replacement Prog		#40.474	
ERC	BFP-OS-BRDG	\$0.684	\$1.892	\$43.471	
ERC ERC	HIP-BRR	\$2.000	\$2.000 \$6.792	\$1.649 \$11.104	
ERC	HWYINF		\$6.814	\$7.314	
ERC	NHPP	\$32.000	\$6.300	\$6.984	
ERC	STBGP-FLEX	Ψ32.000	\$46.492	\$19.790	
ERC	STBGP-L5K		\$0.147	\$0.147	
ERC	STBGP-OS-BRDG	\$20.000	\$20.000	ΨΟ	
98315	Bridge Emergency Rep		Ψ20.000		
EC	STATE	\$85.000	\$85.000	\$85.828	
X07A	Bridge Inspection	Ψ00.000	ψυυ.υυυ	ΨΟΟ.ΟΣΟ	
EC EC	NHPP	\$15.000	\$15.000	\$14.993	
EC	STBGP-FLEX	\$8.580	\$8.580	\$8.576	
EC	STBGP-OS-BRDG	\$10.000	\$10.000	\$8.233	
17341	Bridge Inspection Prog		ψ10.000	ψυ.200	
17341 EC	STATE	\$8.800	\$8.800		
			· · · · · · · · · · · · · · · · · · ·		
14404	STATE	nd Repair, Movable Bridg		മവ വാദ	
EC		\$25.000	\$25.000	\$23.936	
17357	Bridge Maintenance Fo	•	04.000	#2.222	
ERC	NHPP STROD ELEY	\$4.000 \$1.000	\$4.000 \$4.000	\$3.303	
ERC	STBGP-FLEX	\$1.000	\$1.000		

Work Phase	Funding Source	Original FY24 TIP Funds	Revised FY24 TIP Funds	FY24 Obligation
17358	Bridge Maintenance So	cour Countermeasures		
ERC	NHPP	\$4.355		
ERC	STBGP-FLEX	\$3.484		
X70	Bridge Management Sy			
EC	STBGP-FLEX	\$1.500	\$1.500	\$2.876
13323	Bridge Preventive Mair	ntenance		
EC	BFP		\$7.218	\$7.218
EC	NHPP	\$25.000	\$17.782	
EC	STATE	\$35.000	\$35.000	\$25.619
EC	STBGP-FLEX	\$10.000	\$54.617	\$78.880
08381	Bridge Replacement, F	uture Projects		
ERC	BFP-OS-BRDG	\$30.618	\$30.618	
ERC	HIP-BRR	\$13.275	\$13.275	
ERC	NHPP	\$6.754	\$6.754	
ERC	STATE	\$1.000	\$1.000	
ERC	STBGP-OS-BRDG	\$30.961	\$30.961	
98316	Bridge Scour Countern	neasures		
ERC	STATE	\$0.200	\$0.200	
22352	Carbon Reduction Prog	gram		
PLS	CR-FLEX	\$1.000	\$1.000	
ERC	CR-B50K200K	\$0.139	\$0.139	
ERC	CR-B5K50K	\$0.458	\$0.458	
ERC	CR-L5K	\$1.122	\$1.122	
22355	CMAQ Initiatives, State	wide	·	
EC	CMAQ	\$12.000	\$12.000	
02379	Congestion Relief. Inte	Iligent Transportation S	-	(Smart Move Program)
ERC	STATE	\$4.000	\$4.000	(
		*	,	
	Construction Inspection	n		
X180	Construction Inspectio		\$12,000	\$12,000
X180 EC	STATE	\$12.000	\$12.000	\$12.000
X180 EC 05304	STATE Construction Program	\$12.000 IT System (TRNS.PORT)	
X180 EC 05304 EC	STATE Construction Program STATE	\$12.000 IT System (TRNS.PORT \$5.400		\$12.000 \$2.293
X180 EC 05304 EC 09316	STATE Construction Program STATE Culvert Replacement P	\$12.000 IT System (TRNS.PORT \$5.400 Program	\$5.400	
X180 EC 05304 EC 09316 ERC	STATE Construction Program STATE Culvert Replacement P STATE	\$12.000 IT System (TRNS.PORT \$5.400 Program \$4.000	\$5.400 \$4.000	\$2.293
X180 EC 05304 EC 09316 ERC ERC	STATE Construction Program STATE Culvert Replacement P STATE STBGP-FLEX	\$12.000 IT System (TRNS.PORT \$5.400 Program \$4.000 \$2.000	\$5.400	
X180 EC 05304 EC 09316 ERC ERC X142	STATE Construction Program STATE Culvert Replacement P STATE STBGP-FLEX DBE Supportive Service	\$12.000 IT System (TRNS.PORT \$5.400 Program \$4.000 \$2.000 ees Program	\$5.400 \$4.000 \$2.000	\$2.293 \$1.048
X180 EC 05304 EC 09316 ERC ERC X142 EC	STATE Construction Program STATE Culvert Replacement P STATE STBGP-FLEX DBE Supportive Service STBGP-FLEX	\$12.000 IT System (TRNS.PORT \$5.400 Program \$4.000 \$2.000 Ees Program \$0.500	\$5.400 \$4.000	\$2.293
X180 EC 05304 EC 09316 ERC ERC X142 EC X106	STATE Construction Program STATE Culvert Replacement P STATE STBGP-FLEX DBE Supportive Service STBGP-FLEX Design, Emerging Proj	\$12.000 IT System (TRNS.PORT \$5.400 Program \$4.000 \$2.000 ses Program \$0.500 ects	\$5.400 \$4.000 \$2.000 \$0.500	\$2.293 \$1.048 \$0.357
X180 EC 05304 EC 09316 ERC ERC X142 EC X106 DES	STATE Construction Program STATE Culvert Replacement P STATE STBGP-FLEX DBE Supportive Service STBGP-FLEX Design, Emerging Proj	\$12.000 IT System (TRNS.PORT \$5.400 Program \$4.000 \$2.000 EES Program \$0.500 ects \$17.000	\$5.400 \$4.000 \$2.000 \$0.500 \$17.000	\$2.293 \$1.048
X180 EC 05304 EC 09316 ERC ERC X142 EC X106 DES DES	STATE Construction Program STATE Culvert Replacement P STATE STBGP-FLEX DBE Supportive Service STBGP-FLEX Design, Emerging Proj STATE STBGP-FLEX	\$12.000 IT System (TRNS.PORT \$5.400 Program \$4.000 \$2.000 ses Program \$0.500 ects	\$5.400 \$4.000 \$2.000 \$0.500	\$2.293 \$1.048 \$0.357 \$16.339
X180 EC 05304 EC 09316 ERC ERC X142 EC X106 DES DES EC	STATE Construction Program STATE Culvert Replacement P STATE STBGP-FLEX DBE Supportive Service STBGP-FLEX Design, Emerging Proj STATE STBGP-FLEX STATE	\$12.000 IT System (TRNS.PORT \$5.400 Program \$4.000 \$2.000 Ees Program \$0.500 ects \$17.000 \$1.000	\$5.400 \$4.000 \$2.000 \$0.500 \$17.000	\$2.293 \$1.048 \$0.357
X180 EC 05304 EC 09316 ERC ERC X142 EC X106 DES DES	STATE Construction Program STATE Culvert Replacement P STATE STBGP-FLEX DBE Supportive Service STBGP-FLEX Design, Emerging Proj STATE STBGP-FLEX STATE STBGP-FLEX STATE Design, Geotechnical E	\$12.000 IT System (TRNS.PORT \$5.400 Program \$4.000 \$2.000 Ees Program \$0.500 ects \$17.000 \$1.000	\$5.400 \$4.000 \$2.000 \$0.500 \$17.000 \$1.000	\$2.293 \$1.048 \$0.357 \$16.339
X180 EC 05304 EC 09316 ERC ERC X142 EC X106 DES DES EC	STATE Construction Program STATE Culvert Replacement P STATE STBGP-FLEX DBE Supportive Service STBGP-FLEX Design, Emerging Proj STATE STBGP-FLEX STATE	\$12.000 IT System (TRNS.PORT \$5.400 Program \$4.000 \$2.000 Ees Program \$0.500 ects \$17.000 \$1.000	\$5.400 \$4.000 \$2.000 \$0.500 \$17.000	\$2.293 \$1.048 \$0.357 \$16.339
X180 EC 05304 EC 09316 ERC ERC X142 EC X106 DES DES EC 05342	STATE Construction Program STATE Culvert Replacement P STATE STBGP-FLEX DBE Supportive Service STBGP-FLEX Design, Emerging Proj STATE STBGP-FLEX STATE STBGP-FLEX STATE Design, Geotechnical E	\$12.000 IT System (TRNS.PORT \$5.400 Program \$4.000 \$2.000 Ees Program \$0.500 ects \$17.000 \$1.000 Engineering Tasks \$0.500	\$5.400 \$4.000 \$2.000 \$0.500 \$17.000 \$1.000	\$2.293 \$1.048 \$0.357 \$16.339
X180 EC 05304 EC 09316 ERC ERC X142 EC X106 DES DES EC 05342 DES	STATE Construction Program STATE Culvert Replacement P STATE STBGP-FLEX DBE Supportive Service STBGP-FLEX Design, Emerging Proj STATE STBGP-FLEX STATE Design, Geotechnical E STATE	\$12.000 IT System (TRNS.PORT \$5.400 Program \$4.000 \$2.000 Ees Program \$0.500 ects \$17.000 \$1.000 Engineering Tasks \$0.500	\$5.400 \$4.000 \$2.000 \$0.500 \$17.000 \$1.000	\$2.293 \$1.048 \$0.357 \$16.339
X180 EC 05304 EC 09316 ERC ERC X142 EC X106 DES DES EC 05342 DES X197	STATE Construction Program STATE Culvert Replacement P STATE STBGP-FLEX DBE Supportive Service STBGP-FLEX Design, Emerging Proj STATE STBGP-FLEX STATE Design, Geotechnical E STATE Disadvantaged Busine STBGP-FLEX	\$12.000 IT System (TRNS.PORT \$5.400 Program \$4.000 \$2.000 Sees Program \$0.500 ects \$17.000 \$1.000 Engineering Tasks \$0.500 ss Enterprise \$0.250	\$5.400 \$4.000 \$2.000 \$0.500 \$17.000 \$1.000	\$2.293 \$1.048 \$0.357 \$16.339
X180 EC 05304 EC 09316 ERC ERC X142 EC X106 DES DES EC 05342 DES X197 EC	STATE Construction Program STATE Culvert Replacement P STATE STBGP-FLEX DBE Supportive Service STBGP-FLEX Design, Emerging Proj STATE STBGP-FLEX STATE Design, Geotechnical E STATE Disadvantaged Busine	\$12.000 IT System (TRNS.PORT \$5.400 Program \$4.000 \$2.000 Sees Program \$0.500 ects \$17.000 \$1.000 Engineering Tasks \$0.500 ss Enterprise \$0.250	\$5.400 \$4.000 \$2.000 \$0.500 \$17.000 \$1.000 \$0.500 \$0.250	\$2.293 \$1.048 \$0.357 \$16.339
X180 EC 05304 EC 09316 ERC ERC X142 EC X106 DES DES EC 05342 DES X197 EC X154D EC	STATE Construction Program STATE Culvert Replacement P STATE STBGP-FLEX DBE Supportive Service STBGP-FLEX Design, Emerging Proj STATE STBGP-FLEX STATE Design, Geotechnical E STATE Disadvantaged Busine STBGP-FLEX Drainage Rehabilitation	\$12.000 IT System (TRNS.PORT \$5.400 Program \$4.000 \$2.000 Ses Program \$0.500 ects \$17.000 \$1.000 Engineering Tasks \$0.500 ss Enterprise \$0.250 In & Improvements	\$5.400 \$4.000 \$2.000 \$0.500 \$17.000 \$1.000 \$0.500 \$0.250	\$2.293 \$1.048 \$0.357 \$16.339 \$2.204
X180 EC 05304 EC 09316 ERC ERC X142 EC X106 DES DES EC 05342 DES X197 EC X154D EC EC	STATE Construction Program STATE Culvert Replacement P STATE STBGP-FLEX DBE Supportive Service STBGP-FLEX Design, Emerging Proj STATE STBGP-FLEX STATE Design, Geotechnical E STATE Disadvantaged Busine STBGP-FLEX Drainage Rehabilitation PFP STBGP-FLEX	\$12.000 IT System (TRNS.PORT \$5.400 Program \$4.000 \$2.000 Ees Program \$0.500 ects \$17.000 \$1.000 Engineering Tasks \$0.500 es Enterprise \$0.250 In & Improvements \$23.000	\$5.400 \$4.000 \$2.000 \$0.500 \$17.000 \$1.000 \$0.500 \$0.250 \$0.297 \$22.703	\$2.293 \$1.048 \$0.357 \$16.339
X180 EC 05304 EC 09316 ERC ERC X142 EC X106 DES DES EC 05342 DES X197 EC X154D EC EC	STATE Construction Program STATE Culvert Replacement P STATE STBGP-FLEX DBE Supportive Service STBGP-FLEX Design, Emerging Proj STATE STBGP-FLEX STATE Design, Geotechnical E STATE Disadvantaged Busine STBGP-FLEX Drainage Rehabilitation PFP STBGP-FLEX Drainage Rehabilitation	\$12.000 IT System (TRNS.PORT \$5.400 Program \$4.000 \$2.000 Ees Program \$0.500 ects \$17.000 \$1.000 Engineering Tasks \$0.500 es Enterprise \$0.250 In & Improvements \$23.000 In and Maintenance, State	\$5.400 \$4.000 \$2.000 \$0.500 \$17.000 \$1.000 \$0.500 \$0.250 \$0.250	\$2.293 \$1.048 \$0.357 \$16.339 \$2.204
X180 EC 05304 EC 09316 ERC ERC X142 EC X106 DES DES EC 05342 DES X197 EC X154D EC X154D EC	STATE Construction Program STATE Culvert Replacement P STATE STBGP-FLEX DBE Supportive Service STBGP-FLEX Design, Emerging Proj STATE STBGP-FLEX STATE Design, Geotechnical B STATE Disadvantaged Busine STBGP-FLEX Drainage Rehabilitation PFP STBGP-FLEX Drainage Rehabilitation STATE	\$12.000 IT System (TRNS.PORT \$5.400 Program \$4.000 \$2.000 Sees Program \$0.500 ects \$17.000 \$1.000 Engineering Tasks \$0.500 ss Enterprise \$0.250 n & Improvements \$23.000 n and Maintenance, Stat \$20.000	\$5.400 \$4.000 \$2.000 \$0.500 \$17.000 \$1.000 \$0.500 \$0.250 \$0.297 \$22.703	\$2.293 \$1.048 \$0.357 \$16.339 \$2.204
X180 EC 05304 EC 09316 ERC ERC X142 EC X106 DES DES EC 05342 DES X197 EC X154D EC EC	STATE Construction Program STATE Culvert Replacement P STATE STBGP-FLEX DBE Supportive Service STBGP-FLEX Design, Emerging Proj STATE STBGP-FLEX STATE Design, Geotechnical E STATE Disadvantaged Busine STBGP-FLEX Drainage Rehabilitation PFP STBGP-FLEX Drainage Rehabilitation	\$12.000 IT System (TRNS.PORT \$5.400 Program \$4.000 \$2.000 Sees Program \$0.500 ects \$17.000 \$1.000 Engineering Tasks \$0.500 ss Enterprise \$0.250 n & Improvements \$23.000 n and Maintenance, Stat \$20.000	\$5.400 \$4.000 \$2.000 \$0.500 \$17.000 \$1.000 \$0.500 \$0.250 \$0.250	\$2.293 \$1.048 \$0.357 \$16.339 \$2.204

Work Phase	Funding Source	Original FY24 TIP Funds	Revised FY24 TIP Funds	FY24 Obligation
X241	Electrical Facilities			
EC	STATE	\$6.000	\$6.000	\$6.000
04324	Electrical Load Center R	eplacement, Statewide)	
ERC	STATE	\$6.000	\$6.000	\$5.632
17360	Emergency Management	and Transportation S	ecurity Support	
ERC	STATE	\$1.500	\$1.500	\$1.500
X75	Environmental Investigation	tions		
EC	STATE	\$7.500	\$7.500	\$0.345
03309	Environmental Project S	upport		
ERC	STATE	\$1.200	\$1.200	\$1.139
X15	Equipment (Vehicles, Co	nstruction, Safety)		
EC	STATE	\$20.000	\$20.000	\$16.040
X15A	Equipment, Snow and Ic		, , , , , , , , , , , , , , , , , , , ,	
EC	STATE	\$4.000	\$4.000	\$0.020
-		Ψ4.000	Ψ4.000	ψ0.020
00377 ERC	Ferry Program	\$4.000	\$9.000	\$11.650
-		\$ 4 .000	φ9.000	ψ11.00U
X201	Guiderail Upgrade	# C4 222	040.440	M40.000
ERC	NHPP	\$24.000	\$12.416	\$13.022
ERC	STATE	\$1.000	\$1.000	
97008	High-Mast Light Poles			
ERC	NHPP	\$1.000		
ERC	STBGP-FLEX	\$1.000	\$0.100	
09388	Highway Safety Improve		-	
PLS	HSIP	\$10.000	\$10.000	\$9.779
15343	Intelligent Traffic Signal	Systems		
ERC	CMAQ	\$9.999	\$9.999	\$6.053
ERC	CR-FLEX	\$9.810	\$9.810	\$10.810
EC	STBGP-FLEX	\$3.500	\$21.302	\$26.114
13304	Intelligent Transportation	n System Resource Co	enter	
EC	STBGP-FLEX	\$3.500	\$3.500	\$3.751
X151	Interstate Service Faciliti	es		
EC	STATE	\$0.750	\$0.750	\$0.081
23314	ITS Safety Program			
ERC	HSIP	\$3.000	\$3.000	\$3.652
13305	Job Order Contracting In		•	
EC	NHPP	\$8.000	-	
EC	STATE	\$25.000	\$25.000	\$11.250
EC	STBGP-FLEX	4_0.000	\$8.000	ų. i.200
X137	Legal Costs for Right of	Way Condemnation	,	
EC	STATE	\$1.900	\$1.900	\$1.613
X186	Local Aid, Infrastructure	· · · · · · · · · · · · · · · · · · ·	ψ1.000	ψ1.010
ERC	STATE	\$7.500	\$7.500	\$3.807
				φ3.001
X186B	Local Aid, State Transpo STATE			ድ ባር ድርር
ERC		\$22.600	\$22.600	\$22.600
08387	Local Bridges, Future Ne		A. - - - - - - - - - -	A Ac -
ERC	STATE	\$47.300	\$47.300	\$47.300
17390	Local Freight Impact Fur			
ERC	STATE	\$30.100	\$30.100	\$13.050
X98Z	Local Municipal Aid, Urb			
ERC	STATE	\$10.000	\$10.000	\$10.000

Work Phase	Funding Source	Original FY24 TIP Funds	Revised FY24 TIP Funds	FY24 Obligation
01309	Maritime Transportation S	System		
EC	STATE	\$20.000	\$20.000	\$23.516
07332	Minority and Women Worl	kforce Training Set A	side	
EC	STATE	\$1.500	\$1.500	\$1.213
13306	Mobility and Systems Eng	ineering Program		
EC	NHPP	\$6.000	\$22.136	\$22.652
EC	STATE	\$3.000	\$3.000	
EC	STBGP-FLEX		\$6.810	\$6.810
X233	Motor Vehicle Crash Reco	ord Processing		
PLS	HSIP	\$6.400	\$6.400	\$8.386
X34	New Jersey Rail Freight A	ssistance Program		
EC	STATE	\$25.000	\$25.000	\$6.444
X200C	New Jersey Scenic Byway	/s Program		
ERC	TA-FLEX	\$0.500	\$0.500	
99372	Orphan Bridge Reconstru	ction		
EC	STATE	\$3.000	\$3.000	\$2.000
X28B	Park and Ride/Transporta	tion Demand Manage	ment Program	
EC	STATE	\$0.700	\$0.700	
X51	Pavement Preservation			
ERC	NHPP	\$8.000	\$8.000	\$3.958
X29	Physical Plant	75.555	75.555	¥2.000
ERC	STATE	\$20.000	\$20.000	\$20.000
X30	Planning and Research, F		,	
DI O	GRA		#0.405	#0.405
PLS PLS	LTAP	\$0.150	\$0.125	\$0.125
PLS	SPR	\$0.150 \$39.784	\$0.150 \$50.467	\$0.210 \$25.420
PLS	STBGP-FLEX	\$12.000	\$20.244	\$29.243
X140	Planning and Research, S		Ψ20.211	Ψ20.2 10
PLS	STATE	\$2.000	\$2.000	
X135	Pre-Apprenticeship Traini		•	
EC	STBGP-FLEX	\$0.500	\$0.500	
X10	Program Implementation	·	Ψ0.000	
EC	STATE	\$110.000	\$110.000	
10344	Project Development: Cor	<u> </u>		na
CD	STATE	\$4.000	\$4.000	•
22353	PROTECT	,	,	
PLS	PFP	\$1.000	\$1.000	
ERC	PFP	\$11.118	\$11.118	
X35A	Rail-Highway Grade Cross			
CON	STATE	\$5.000	\$5.000	\$3.454
99409	Recreational Trails Progra	<u>'</u>		<u> </u>
ERC	RTP	\$1.227	\$1.227	\$1.229
X144	Regional Action Program			
EC	STATE	\$2.000	\$2.000	\$2.000
X03A	Restriping Program & Line			
EC	STBGP-FLEX	\$25.000	\$25.000	\$26.506
X03E	Resurfacing Program			
EC	STATE	\$90.780	\$90.780	\$80.119

Work Phase	Funding Source	Original FY24 TIP Funds	Revised FY24 TIP Funds	FY24 Obligation
99327A	Resurfacing, Federal			
ERC	NHPP	\$50.000	\$2.000	\$4.438
ERC	STBGP-FLEX		\$1.354	\$1.354
05340	Right of Way Full-Servi	ce Consultant Term Agr	reements	
ROW	STATE	\$0.050	\$0.050	
ROW	STBGP-FLEX	\$0.300	\$0.300	
99358	Safe Routes to School	Program		
ERC	SRTS	· ·	\$0.439	\$5.654
ERC	TA-FLEX	\$7.587	\$7.148	\$5.204
06402	Safe Streets to Transit	Program		
EC	STATE	\$1.000	\$1.000	\$1.000
19370	Safety Programs	·	·	·
ERC	HSIP	\$5.584	\$22.387	\$24.773
ERC	HSIP-VRUS	\$11.291	\$11.291	\$3.599
ERC	NHPP	,	\$3.815	,
ERC	STATE	\$0.250	\$0.250	
ERC	STBGP-FLEX		\$1.185	
13307	Salt Storage Facilities -	Statewide	<u> </u>	
ERC	STATE	\$3.000	\$3.000	\$2.959
X239	Sign Structure Inspecti	on Program	·	·
EC	STATE	\$2.100	\$2.100	
X239A	Sign Structure Rehabili	tation/Replacement Pro	· · · · · · · · · · · · · · · · · · ·	
ERC	STBGP-FLEX	\$1.000	\$0.100	
22319	Sign Structure Replace		*******	
CON	NHPP	\$4.600		
X39	Signs Program, Statew	·		
EC	STATE	\$4.000	\$4.000	\$3.430
19600	Smart and Connect Co		Ψ1.000	ψο. 100
ERC	STATE	\$7.000	\$7.000	
X160		/aste Cleanup, Reductio	•	
EC	STATE	\$2.000	\$2.000	\$1.650
		· · · · · · · · · · · · · · · · · · ·	\$2.000	ψ1.00U
23313	Specified Safety Progra		40.000	
PLS	HSIP	\$2.000	\$2.000	
X10A	Staff Augmentation			
ERC	STATE	\$1.000	\$1.000	\$14.295
X150	State Police Enforcement	•		
EC	STATE	\$15.000	\$15.000	\$24.000
13308	•	ations and Support Prog		
EC	NHPP	\$17.000	\$19.000	\$23.995
17353	Storm Water Asset Mar	nagement		
ERC	STBGP-FLEX	\$2.484	\$2.484	
ERC	TA-FLEX	\$1.000	\$1.000	
14300	Title VI and Nondiscrim	ination Supporting Acti	vities	
EC	STATE	\$0.100	\$0.100	\$0.080
X66	Traffic Monitoring Syst	ems		
PLS	NHPP	\$12.000	\$11.975	\$8.750
PLS	STBGP-FLEX		\$8.275	\$8.276
EC	STATE	\$1.490	\$1.490	
X47	Traffic Signal Replacen	nent		
EC	STATE	\$10.000	\$10.000	\$10.000

Work Phase	Funding Source	Original FY24 TIP Funds	Revised FY24 TIP Funds	FY24 Obligation		
X244	Training and Employee Dev	velopment				
EC	STBGP-FLEX	\$2.500	\$2.500	\$5.000		
01316	Transit Village Program					
EC	STATE	\$1.000	\$1.000	\$1.000		
X107	Transportation Alternatives	Program				
ERC	TA-B50K200K	\$0.439	\$0.439			
ERC	TA-B5K50K	\$0.439	\$0.439			
ERC	TA-FLEX	\$3.614	\$3.614	\$2.455		
ERC	TA-L5K	\$1.074	\$1.074	\$0.700		
X126	Transportation Research T	echnology				
EC	STATE	\$1.700	\$1.700			
23315	Tunnel Inspection, NTIS					
EC	NHPP	\$0.100	\$0.100			
X11	Unanticipated Design, Right of Way and Construction Expenses, State					
ERC	STATE	\$40.900	\$40.900	\$17.244		
X182	Utility Reconnaissance and	l Relocation				
EC	STATE	\$2.500	\$2.500	\$6.008		
19332	Vegetation Safety Manager	nent Program				
ERC	HSIP	\$3.000	\$3.000	\$6.946		
X199	Youth Employment and TR	AC Programs		<u> </u>		
EC	STBGP-FLEX	\$0.350	\$0.350			
	Statewide Programs To	tal \$1,429.387	\$1,533.141	\$1,142.300		

	NJ TRANSIT Projects and Programs				
Work Phase	Funding Source	Original FY24 TIP Funds	Revised FY24 TIP Funds	FY24 Obligatio	Prior Year Fund Obligated-FY24
T143	ADAPlatforms/Statio	ons			
ERC	STATE	\$0.350	\$0.350	\$0.350	
T951	All Stations Accessib	oility Program (AS	AP)		_
ERC	ASAP	\$34.848	\$34.848	\$1.400	
ERC	STATE	\$22.581	\$22.581	\$22.581	
T05	Bridge and Tunnel Re	ehabilitation			
ERC	PROTECT		\$27.730		
ERC	SECT 5307	\$35.836	\$35.836		
ERC	STATE	\$15.384	\$15.384	\$15.384	
ERC	STBGP-OS-BRDG		\$67.400	\$8.100	
T111	Bus Acquisition Prog	ıram			
CAP	SECT 5339	\$13.565	\$15.174	\$15.174	
CAP	STATE	\$109.900	\$109.900	\$109.900	
T06	Bus Passenger Facili	ities/Park and Rid	9		
ERC	STATE	\$0.560	\$0.560	\$0.560	
T08	Bus Support Facilitie	s and Equipment			·
ERC	CR-FLEX		\$10.494		
ERC	SECT 5307	\$10.017	\$12.017	\$1.500	
ERC	SECT 5337		\$1.373		
ERC	SECT 5339	\$0.350	\$17.093	\$17.093	
ERC	SECT 5339/5307		\$2.157		
ERC	STATE	\$24.679	\$24.679	\$24.679	
ERC	STBGP-NY/NWK		\$83.100		
T09	Bus Vehicle and Faci	lity Maintenance/	Capital Maintenance)	
EC	SECT 5339	\$51.224	\$51.224		
EC	STATE	\$13.473	\$13.473	\$13.473	
T68	Capital Program Impl	ementation			_
ERC	STATE	\$18.200	\$18.200	\$18.200	
T515	Casino Revenue Fun	d			
CAP	CASINO REVENUE	\$27.834	\$27.834	\$27.834	
T13	Claims support				
EC	STATE	\$0.070	\$0.070	\$0.070	
T16	Environmental Comp		·	·	
ERC	STATE	\$2.100	\$2.100	\$2.100	
T700	Ferry Program	• • • • • • • • • • • • • • • • • • • •	•	,	
ERC	SECT 5307		\$10.000	\$6.000	
ERC	STATE	\$6.490	\$6.490	\$6.490	
T43 ERC	High Speed Track Pro		\$2.787	\$2.787	

Work Phase	Funding Source	Original FY24 TIP Funds	Revised FY24 TIP Funds	FY24 Obligation	Prior Year F Obligated-F
T20	Immediate Action Pr	ogram			
ERC	STATE	\$29.508	\$29.508	\$29.508	
T535	Lackawanna Cutoff I	MOS Project			
ERC	SECT 5307	•	\$9.823		
T95	Light Rail Infrastruct	ure Improvements			
ERC	STATE	\$26.730	\$26.730	\$26.730	
T550	Light Rail Vehicle Ro	ollina Stock	·	·	
ERC	SECT 5307	g	\$7.170		
T53E	Locomotive Overhau	1	• •		
CAP	SECT 5307		\$7.251	\$3.075	
CAP	SECT 5337	\$66.201	\$79.699	ψ0.070	
T610	Lyndhurst Intermoda				
ERC	SECT 5307	ii ADA iilipi oveillei	\$0.364		
ERC	SECT 5307 TAP		\$0.364 \$13.273		
			\$13.273		
T122	Miscellaneous	#0.050	40.050	#0.050	
ERC	STATE	\$0.350	\$0.350	\$0.350	
T600	NEC Elizabeth Intern	nodal Station Impro			
ERC	SECT 5307		\$19.200	\$19.200	
T44	NEC Improvements				
ERC	NJ TURNPIKE	\$22.500	\$22.500	\$45.000	
ERC	SEC 5337		\$44.065		
ERC	SEC 5339		\$4.010		
ERC	SECT 5307	\$54.388	\$99.358	\$55.373	
ERC	STATE	\$62.305	\$62.305	\$62.305	
T532	New Brunswick Stati	on Platform Ext. a	nd Elevator Imprvn	nts (Liberty Corri	dor)
ERC	SECT 5307		\$7.391	\$2.551	
T55	Other Rail Station/Te	rminal Improveme	nts		
ERC	SEC 5339	p.ovomo	\$3.657		
ERC	SECT 5307	\$17.600	\$68.354		
ERC	STATE	\$9.291	\$9.291	\$9.291	
ERC	STBGP-NY/NWK	¥·	\$16.900	,	
	STP		\$31.600		
ERC	011		ψο 1.000		
		odal ADA Improven	•		
T620	Perth Amboy Intermo	-	nents	\$11.877	
T620 ERC	Perth Amboy Intermo	odal ADA Improven \$21.545	nents \$62.847	\$11.877	
T620 ERC ERC	Perth Amboy Intermo SECT 5307 STP-TE	-	nents	\$11.877	
T620 ERC ERC T121	Perth Amboy Intermo SECT 5307 STP-TE Physical Plant	\$21.545	\$62.847 \$1.000		
T620 ERC ERC T121 ERC	Perth Amboy Intermo SECT 5307 STP-TE Physical Plant STATE	-	nents \$62.847	\$11.877 \$5.315	
T620 ERC ERC T121 ERC T538	Perth Amboy Internot SECT 5307 STP-TE Physical Plant STATE Portal North Bridge	\$21.545	\$62.847 \$1.000 \$5.315	\$5.315	
T620 ERC ERC T121 ERC T538 ERC	Perth Amboy Internot SECT 5307 STP-TE Physical Plant STATE Portal North Bridge SECT 5309-7A	\$21.545 \$5.315	\$62.847 \$1.000 \$5.315 \$25.024	\$5.315 \$25.024	
T620 ERC ERC T121 ERC T538 ERC ERC	Perth Amboy Internot SECT 5307 STP-TE Physical Plant STATE Portal North Bridge SECT 5309-7A STATE	\$21.545 \$5.315 \$37.800	\$62.847 \$1.000 \$5.315	\$5.315	
T620 ERC ERC T121 ERC T538 ERC ERC T135	Perth Amboy Internot SECT 5307 STP-TE Physical Plant STATE Portal North Bridge SECT 5309-7A STATE Preventive Maintena	\$21.545 \$5.315 \$37.800 nce-Bus	\$62.847 \$1.000 \$5.315 \$25.024 \$37.800	\$5.315 \$25.024 \$37.800	
T620 ERC ERC T121 ERC T538 ERC ERC T135 CAP	Perth Amboy Internot SECT 5307 STP-TE Physical Plant STATE Portal North Bridge SECT 5309-7A STATE Preventive Maintena SECT 5307	\$21.545 \$5.315 \$37.800 nce-Bus \$73.720	\$62.847 \$1.000 \$5.315 \$25.024	\$5.315 \$25.024	
T620 ERC ERC T121 ERC T538 ERC ERC T135 CAP	Perth Amboy Internot SECT 5307 STP-TE Physical Plant STATE Portal North Bridge SECT 5309-7A STATE Preventive Maintena SECT 5307 Preventive Maintena	\$21.545 \$5.315 \$37.800 nce-Bus \$73.720 nce-Rail	\$62.847 \$1.000 \$5.315 \$25.024 \$37.800 \$98.677	\$5.315 \$25.024 \$37.800 \$53.484	
T620 ERC ERC T121 ERC T538 ERC ERC T135 CAP	Perth Amboy Internot SECT 5307 STP-TE Physical Plant STATE Portal North Bridge SECT 5309-7A STATE Preventive Maintena SECT 5307	\$21.545 \$5.315 \$37.800 nce-Bus \$73.720	\$62.847 \$1.000 \$5.315 \$25.024 \$37.800	\$5.315 \$25.024 \$37.800	

Work Phase	Funding Source	Original FY24 TIP Funds	Revised FY24 TIP Funds	FY24 Obligation	Prior Year Fund Obligated-FY24
T106	Private Carrier Equi	pment Program			
CAP	STATE	\$2.100	\$2.100	\$2.100	
T53G	Rail Fleet Overhaul				
CAP	STATE	\$1.858	\$1.858	\$1.858	
T112	Rail Rolling Stock P	rocurement			
CAP	CMAQ	\$75.000	\$200.000	\$100.000	
CAP	SECT 5307	\$1.156	\$61.947		
CAP	SECT 5337	\$49.059	\$140.739		
CAP	STATE	\$132.944	\$132.944	\$132.944	
T37	Rail Support Faciliti	es and Equipment			
ERC	CMAQ 5307		\$5.000		
ERC	METRO-NORTH	\$0.690	\$0.690	\$1.380	
ERC	OTHER		\$6.312		
ERC	PFP		\$33.820		
ERC	SECT 5307	\$62.801	\$89.538		
ERC	STATE	\$19.500	\$19.500	\$19.500	
ERC	STP		\$60.000		
T509	Safety Improvement	t Program			
ERC	STATE	\$0.674	\$0.674	\$0.674	
T150	Section 5310 Progra	ım			
CAP	CRRSAA-5310		\$1.163		
CAP	SECT 5310	\$8.177	\$11.013		
CAP	STATE	\$1.225	\$1.225	\$1.225	
T151	Section 5311 Progra	ım			
CAP	MATCH	\$1.330	\$1.330	\$1.330	
CAP	SECT 5311	\$4.143	\$4.143	4	
CAP	STATE	\$0.070	\$0.070	\$0.070	
T508	Security Improveme	nts	·	·	_
SWI	STATE	\$1.729	\$1.729	\$1.729	
T50	Signals and Commu	ınications/Electric ⁻	Traction Systems		
ERC	SECT 5337	\$11.363	\$11.363		
ERC	STATE	\$34.604	\$34.604	\$34.604	
T120	Small/Special Service	ces Program			
EC	CMAQ 5307		\$11.747	\$2.937	
EC	STATE	\$0.961	\$0.961	\$0.961	
T88	Study and Developn	nent			
PLS	STATE	\$5.766	\$5.766	\$5.766	
T500	Technology Improve	ements			
EC	SECT 5307		\$2.870		
EC	STATE	\$6.584	\$6.584	\$6.584	
EC	STP-TE		\$2.800		
T42	Track Program				
ERC	STATE	\$26.477	\$26.477	\$26.477	

Work Phase	Funding Source	Original FY24 TIP Funds	Revised FY24 TIP Funds	FY24 Obligation	Prior Year Fund Obligated-FY24
T210	Transit Enhancemen	ts/Transp Altern P	rog (TAP)/Altern T	ransit Improv (AT	1)
ERC	CR-NY/NWK		\$27.307		
ERC	PROTECT		\$6.680		
ERC	SECT 5307	\$0.566	\$0.566		
ERC	SECT 5337	\$4.645	\$19.812		
ERC	SECT 5339		\$18.304		
ERC	STP		\$180.000		
ERC	STP-TE		\$2.800		
T300	Transit Rail Initiative	s			
ERC	STATE	\$19.696	\$19.696	\$19.696	
NJ TRAI	NSIT Projects and Program	ns Total \$1,502.0	8 \$3,085.33	\$1,136.53	

Vork Phase	Funding Source	24 Original TIP Amount	24 TIP Including Revisions	FY-24 Obligation
T908	Hoboken Long Slip Flood Pr	rotection Project		
ERC	SECT 5324		\$37.14	
T909	NJ TRANSIT Raritan River D	rawbridge Replac	cement Project	
ERC	SECT 5324		\$334.34	

	PANYNJ Projects and Programs			
Work Phase	Funding Source	24 Original TIP Amount	24 TIP Including Revisions	FY-24 Obligation
PA2201	Port Street Corridor Improve	ement Project		
CON	INFRA	\$10.50	\$10.50	
CON	PANYNJ	\$16.51	\$16.51	
PAN	IYNJ Projects and Programs Total	\$27.00	\$27.00	\$0.00

Gateway	/ Develo	pment	Commission	(GDC)
Cutoma	, 501010	P1110116	901111111001011	(000)

Work Phase	<u> </u>	24 Original TIP Amount	24 TIP Including Revisions	FY-24 Obligation
3P2402	Hudson Tunnel Project			
ERC	SECT 5309		\$400.00	
GP2401	Hudson Tunnel Project: Tonne	elle Avenue Brid	dge and Utility Relocation	Project
ERC	RAISE	\$25.00	\$25.00	
	GDC Projects and Programs To	tal \$25.00	\$425.00	\$0.00